

Item # : RY500H & RY500B

Description: ROYALE HUTCH & ROYALE BUFFET Product size: 64.5" x 18" x 51.5"H & 64" x 19" x 36"H

Your furniture purchase is an investment. Here are a few tips to maximize the lifetime of your furniture with a minimum amount of effort. Properly caring for your furniture can help ensure that it looks great year after year.

Wood Furniture Maintenance:

- Always dust, wipe, and clean with the grain of the wood.
- Dust with a soft cloth. Dust will scratch the furniture surface if not removed properly.
- Use the same type of polish consistently as interchanging oilbased and wax-based polishes will cause a build-up and result in a foggy or cloudy appearance.
- If a polished surface becomes foggy, rub it with a cloth dipped in a solution of one tablespoon vinegar to one quart of water.
 Rub softly with the grain until the surface is completely dry.
- Soap and water are not advisable for wood surfaces. Water can penetrate the finish and raise the grain on wood, causing damage.
- Remember to change dusting cloths frequently as dirty cloths may scratch your furniture's surface.

The Enemies of Wood:

- Moisture is wood's worst enemy. Liquid spills should be gently wiped up immediately. Coasters should be used under all beverages.
- Do not allow rubber or vinyl materials to lie on the furniture.
 Chemicals in rubber may leave a stain. Put a strip of felt or leather under accessories that have rubber or vinyl.
- Heat creates a chemical change in the furniture's finish, which results in a white spot. Use protective pads under hot dishes, appliances, etc.
- Sunlight's ultraviolet rays can damage the finish of furniture.
 Do not place furniture directly against a heater or radiator and do not place in the path of hot streams of air from central heating.
 This will cause extreme localized drying of the wood.

High Gloss Resin Table Maintenance:

- Resin tabletops have approximately 1/8" of a resin coat on the top face of the table, which will resist ice, water, wine, liquor, food, cleaning fluids, and warm or hot liquids; however, cups, glasses, etc. containing hot liquids should not be left on the table without a coaster for protection.
- Resin tabletops will scratch just the same as any other glossy surface and basic precautions should be taken.
- For lasting shine, the resin table should be waxed with a car wax that does not contain silicon. Maintaining this wax build-up will result in a high gloss shine.
- When wiping down the table, a soft, clean rag should be used. Do not use a heavy paper.

Granite Top Maintenance:

The surface of the granite on your table has been polished or sealed to create a generally non-porous surface. The stone has many natural characteristics including: veining, hairline cracks, and color variations - which make up the stone's beauty.

P. 1/4

To maintain the beauty of your granite:

- Protect surfaces from scratching, staining and etching by:
 - * Keeping them free of debris or sharp objects
- * Wiping up spills immediately
- * Avoiding contact with chemicals (particularly acid-based materials)
- Clean with pH neutral products or those especially formulated for use on stone.
- It is not recommended to use a water-based solvent for dark granite as it will remove the polish from the surface.
- After a period of use, apply a penetrating sealer to prevent contaminants from being absorbed into the stone.
- Remove stains with special absorbent poultices formulated for use on stone.
- Renew the surface on polished granite (granite with a hight gloss surface) by buffing with special stone polish , powder or cream .

Do not use granite polish on granite with a matte finish, which has been honed rather than polished. (Penetrating sealer may be used on both polished and honed granite.)

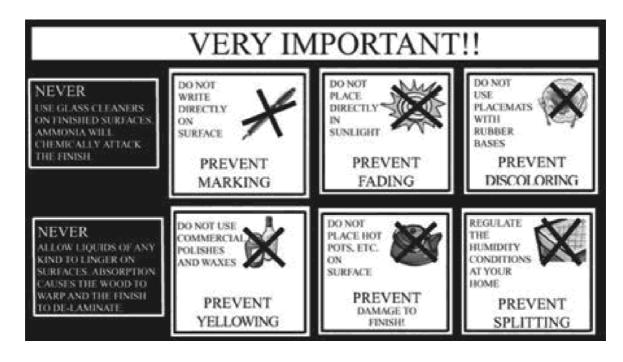
Marble Top Maintenance:

Marble may be stone, but it is porous stone and can stain easily. Treating marble surfaces the same as wood surfaces is a great rule of thumb.

- It is recommended to seal the tops on a regular basis (every 6 to 12 months).
 A good quality stone sealer can be purchased from any tiles/stone store or any homecare store and should be applied according to the manufacturer's recommendation.
- When sealed properly, marble tops can be used indoors and outdoors and can withstand any weather conditions except internal freezing. Snow or freezing rain will penetrate the table and cause cracks.

Caring for the Fabric on Upholstered Furniture:

- Frequent vacuuming of the entire upholstered area will prevent dust from settling into the fibers.
- Professional cleaning is always recommended for all upholstered pieces.
- Always pre-test a small area of fabric in an inconspicuous area when cleaning before proceeding.
- Do not use cleaning products containing brightening agents.



RY500H

ASSEMBLY INSTRUCTIONS

STEP 1:

Place Hutch (A) onto the Buffet (B). Align and attach the metal plate to the pre-drilled holes on the back of the Hutch (A) and Buffet (B). Remove one Screw from Hutch then Secure the metal plate with wood screw by using a Phillips-head screwdriver (not provided).

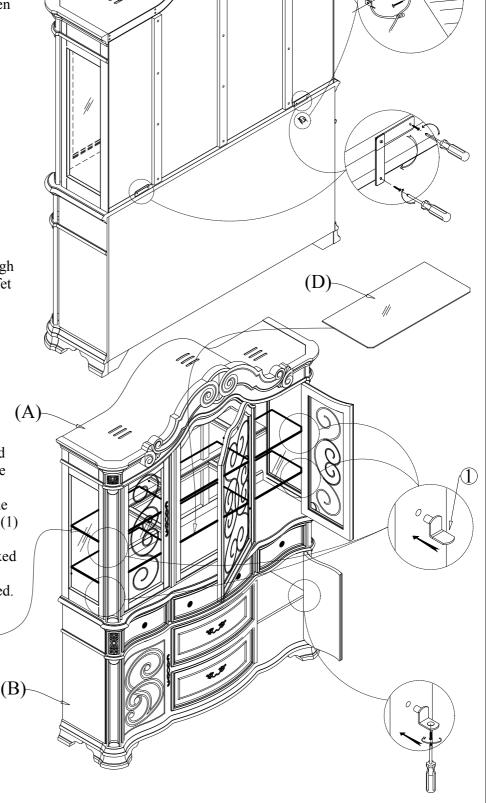
STEP 2:

Thread Tipping Restraint (2) through the slots of the Hutch (A) and Buffet (B) to fasten, and lock as picture shown.

STEP 3:

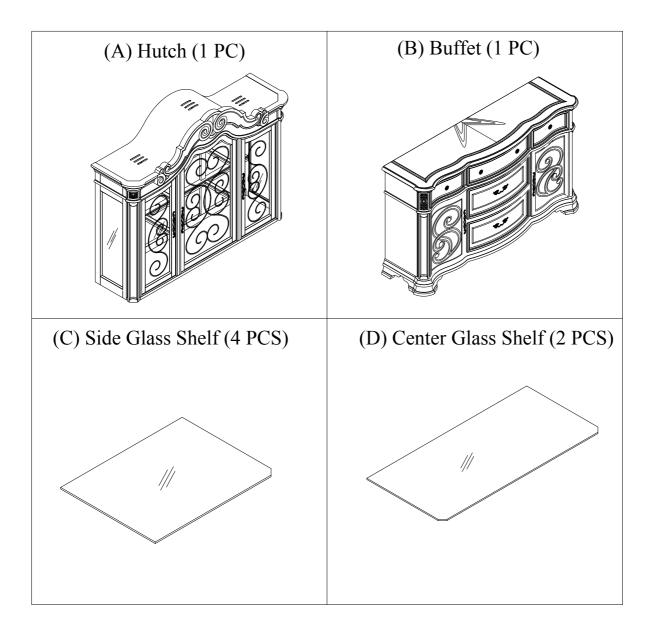
Open the door of the Hutch (A) and insert Shelf Clip (1) then place Side Glass Shelf (C) and Center Glass Shelf (D) onto the shelf wood frame of the Hutch (A). Insert Shelf Clip (1) then place glass shelf into the side wood frame of the Hutch (A) to fixed the glass shelf firmly.

Assembly product is now completed.



(Q)

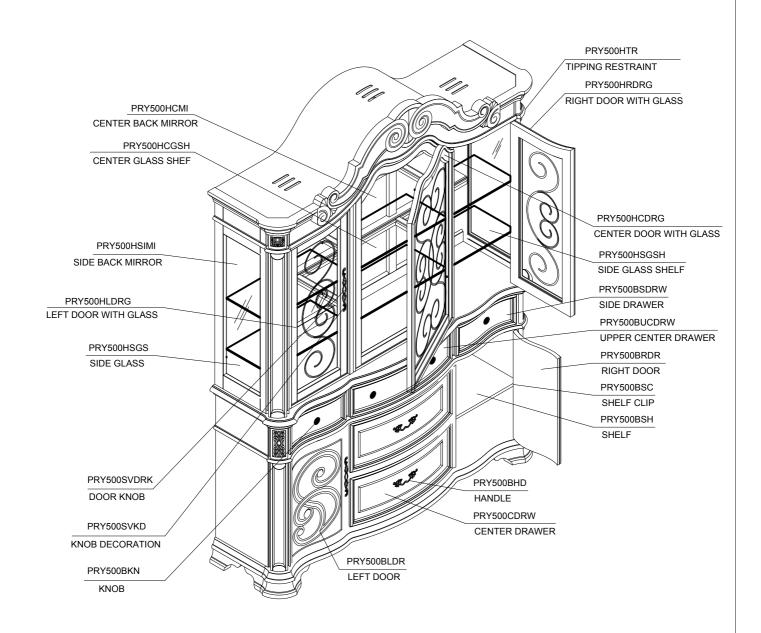
PARTS LIST



HARDWARE PACK#: PRY500BH

NO.	DESCRIPTION		DIMENSION	QTY
1	Shelf Clip			4 PCS
2	Tipping Restraint	9		1 SET

PARTS FOR RY500T & RY500TB COMPLETE HARDWARE#: RY500T & RY500TB



PRODUCT DETAILS			
HUTCH DOOR & DRAWER SHELF GLASS DOOR GLASS PRODUCT SIZE	POPLAR WOOD /MDF & PB/ OAK VENEER PB/ PLYWOOD TEMPERED GLASS GLASS/ WOOD		
HUTCH CARTON SIZE	64.5" x 18" x 51.5"H		
HUTCH NET WEIGHT	67.5" x 20.5" x 56.5"H		
HUTCH GROSS WEIGHT	173.8 LBS		
HUTCH	222.2 LBS		
нитсн	45.24'		

PRODUCT DETAILS			
BUFFET	POPLAR WOOD /MDF & PB/ OAK VENEER PB/ PLYWOOD		
DOOR & DRAWER SHELF GLASS	TEMPERED GLASS		
DOOR GLASS	GLASS/ WOOD		
PRODUCT SIZE			
BUFFET	64" x 19" x 36"H		
CARTON SIZE BUFFFT	67" x 22" x 39.5"H		
NET WEIGHT	0. X== X 00.0 1.		
BUFFET	162.8 LBS		
GROSS WEIGHT	103 6 L DC		
BUFFET CUFT	193.6 LBS		
BUFFET	33.69"		
- · - ·			

MADE IN VIETNAM