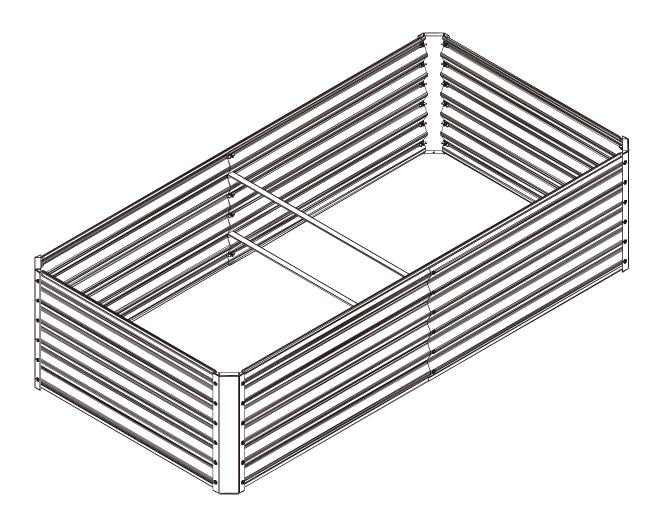
Metal Raised Garden Bed ASSEMBLY MANUAL

SIZE: 6'x3'x1.5'



MODEL#: LNCF0566

Missing part? Damaged? Contact us via email at service@domioutdoorliving.com

www.domioutdoorliving.com

Copyright 2022-2024 domi LLC. I All Rights Reserved.

Rustproof & Anti-Corrosion Material

Upgraded galvanized steel which is rustproof and safe for soil and plants.

Premium Quality

The Reinforced steel and corner connectors promise the stable structure and long-lasting durability. The wave design provide better pressure resistance.

Easy Setup

Simple structure without complex design, you just need connect the six steel sheets by screws which can be finished less than half an hour.

No Bottom Design

The open-bottom design helps release the excess water to deep soil and allows the roots of crops to grow freely.

Features and Benefits

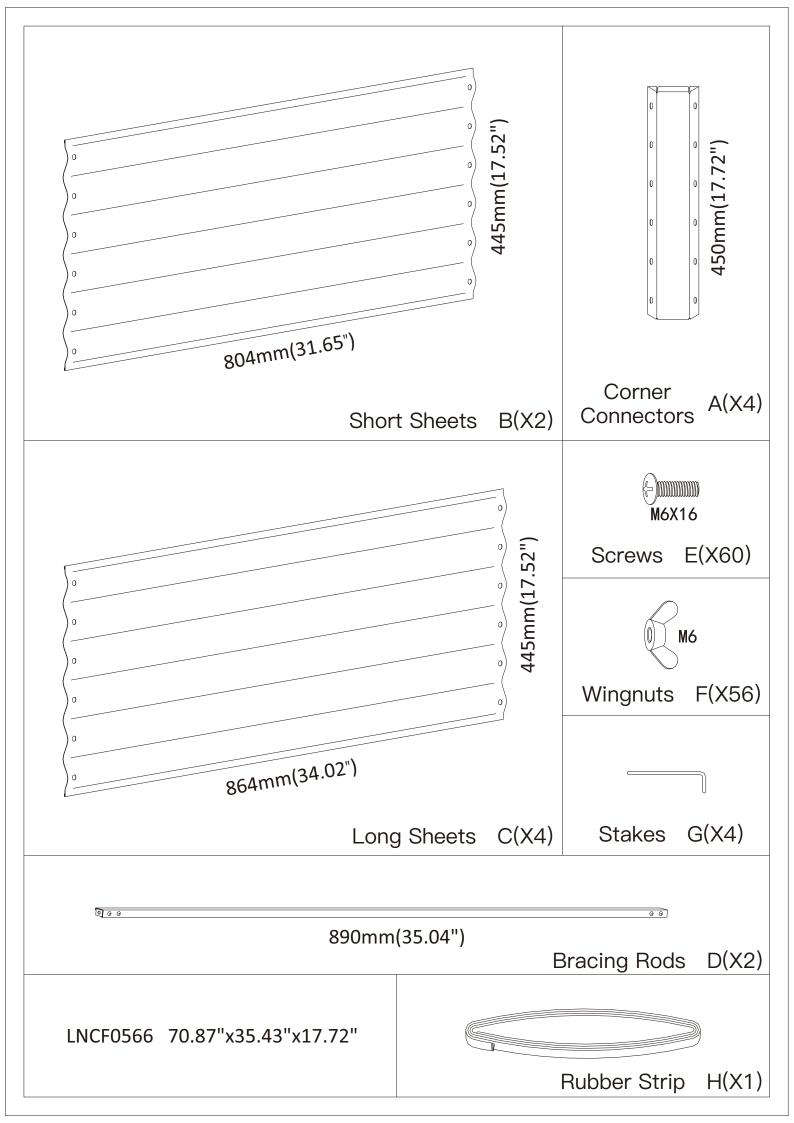
-Corrugated galvanized sheet elevated garden bed adds an industrial style decoration to your lawn.

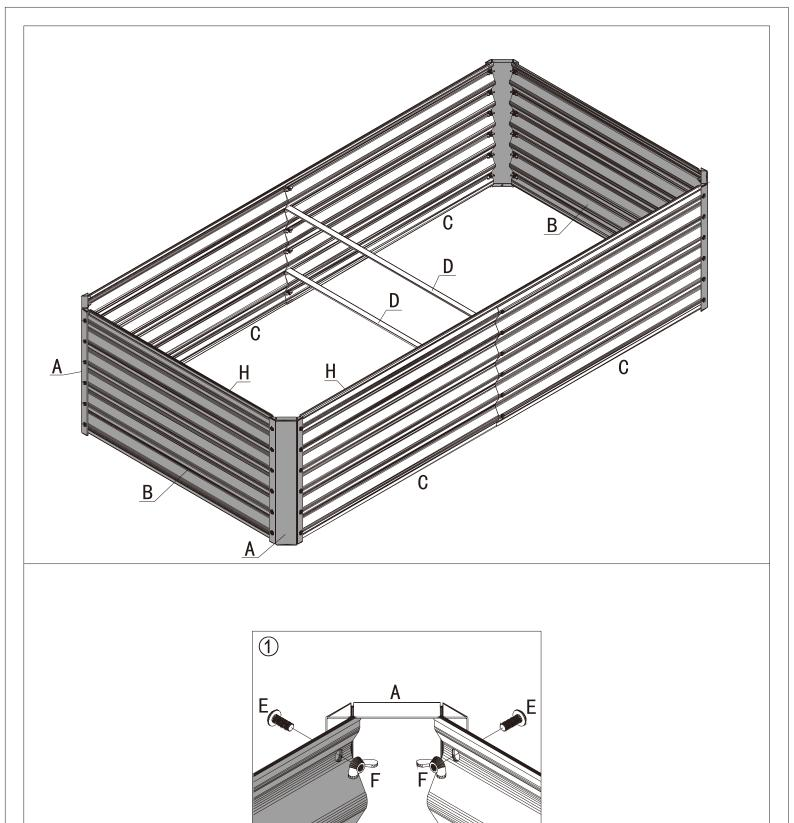
-This elevated garden bed is ideal for displaying your herbs, flowering plants or some homegrown vegetables.

-Prevent soil erosion and weeds to ensure plant health.

-The raised pattern also prevents pests and reduces care and maintenance.

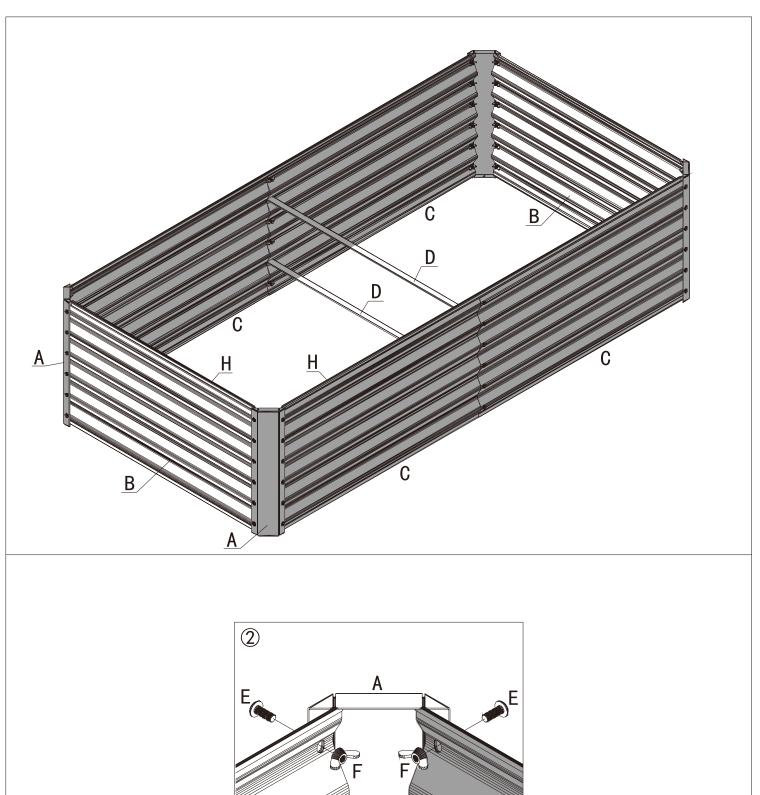
-Corrosion resistance, water saving and drought resistance, firm and durable without deformation, beautiful shape





(1) Attach 2 Corner Connectors #A to 1 Short Sheets #B with 12 screws #E, and secure with 12 wingnuts #F .

Repeat the above procedures to assemble another end.



F

2 Attach 2 Long Sheets C to 2 Corner Connectors #A with 12 screws #E, and secure with 12 wingnuts F.

Repeat the above procedures to assemble another side.

