ASSEMBLY INSTRUCTION


ITEM: WF283175 - STORAGE OTTOMAN

WF283174 - SECTIONAL SOFA

WF283173 - SECTIONAL SOFA

THE CONSOLE PIECE CAN BE TILTED

DOWN AND TURN INTO AN ARM REST PANEL WITH CUP HOLDERS



WF283175 - COMPONENT LIST

NO.	DRAWING	QTY	DESCRIPTION
Q		1	OTTOMAN
K		4	PLASTIC LEGS

WF283173 - COMPONENT LIST

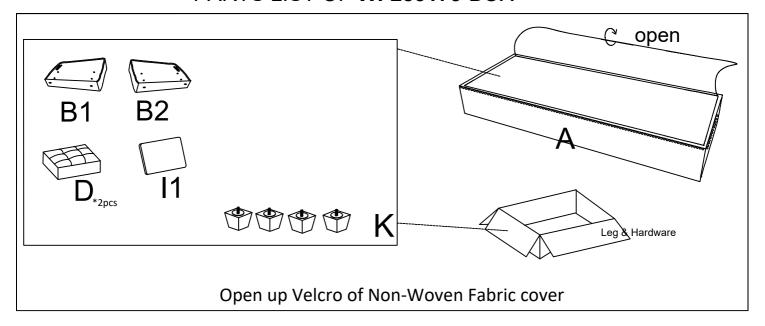
NO.	DRAWING	QTY	DESCRIPTION
A		1	CHAISE SEAT
B1		1	LEFT ARMREST
B2		1	RIGHT ARMREST
D		2	SEAT CUSHION
11		1	MIDDLE BACK CUSHION
K		4	PLASTIC LEG 110*80*80MM

WF283174 - COMPONENT LIST

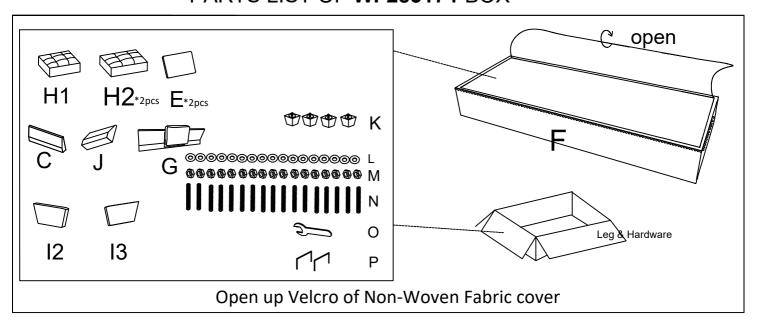
WFZ03174 - COMPONENT LIST					
NO.	DRAWING	QTY	DESCRIPTION		
F		1	3-SEATER SEAT		
H1		1	3-SEATER SMALL SEAT CUSHION		
H2		2	3-SEATER BIG SEAT CUSHION		
С		1	RSF CHAISE BACK REST		
J		1	RSF 3-SEATER BACK REST		
G		1	BACK REST WITH MIDDLE BACK CUSHION		
Е		2	2-SEATER BACK CUSHION		
12		1	LEFT BACK CUSHION		
13		1	RIGHT BACK CUSHION		
K		4	PLASTIC LEG 110*80*80MM		
L	\odot	17	FLAT WASHER Ø5/16" X 22MM		
М		17	NUT Ø5/16" X 12MM		
N	annun sana anatas mananana.	17	BOLT Ø5/16" X 90MM		
0	\widetilde{z}	1	OPEN WRENCH		
Р		2	METAL CONNECTOR		

Please follow the drawings below to assemble the item. Legs and hardware are stored in small carton box as shown in drawing, please take out for assembly.

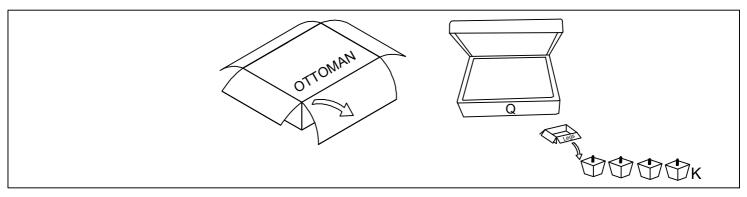
PARTS LIST OF WF283173-BOX



PARTS LIST OF WF283174-BOX

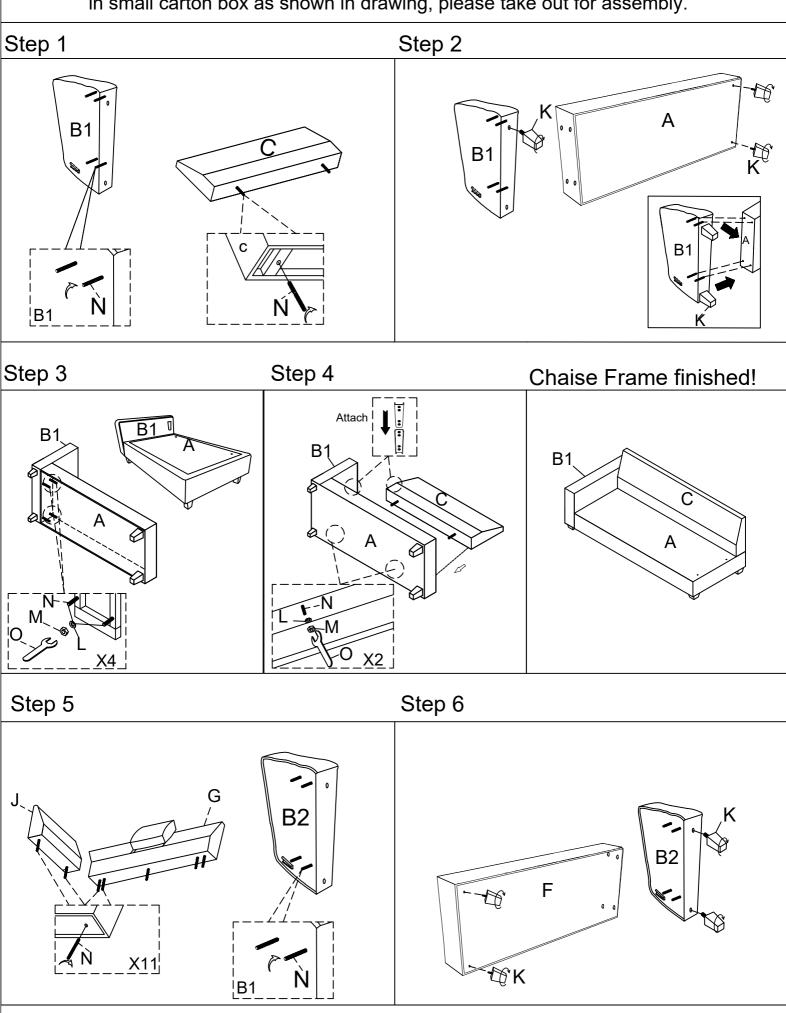


PARTS LIST OF WF283175-BOX



PAGE 3 OF 5

Please follow the drawings below to assemble the item. Legs and hardware are stored in small carton box as shown in drawing, please take out for assembly.

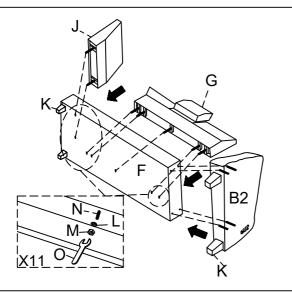


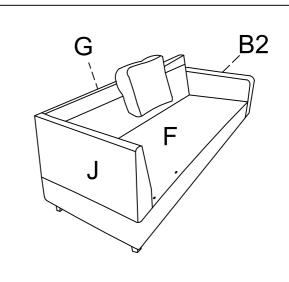
PAGE 4 OF 5

Please follow the drawings below to assemble the item. Legs and hardware are stored in small carton box as shown in drawing, please take out for assembly.

Step 7

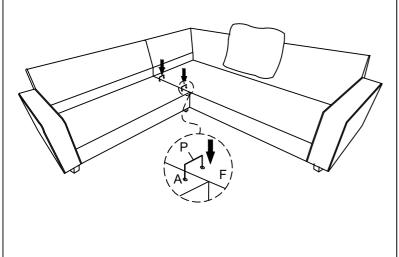
Sofa Frame finished!

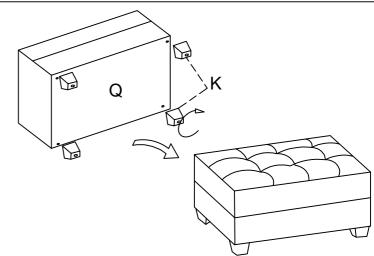




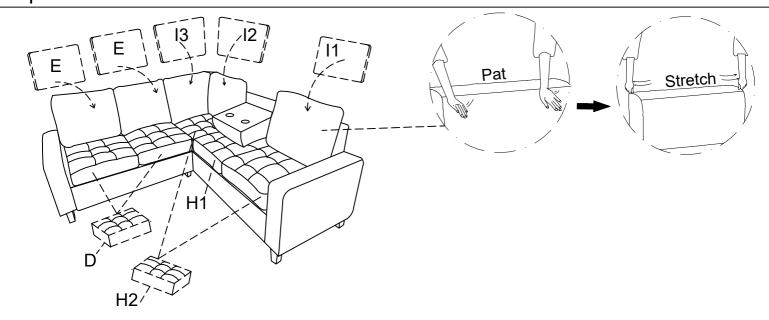
Step 8

Step 9





Step 10



PAGE 5 OF 5