Assembly Instruction

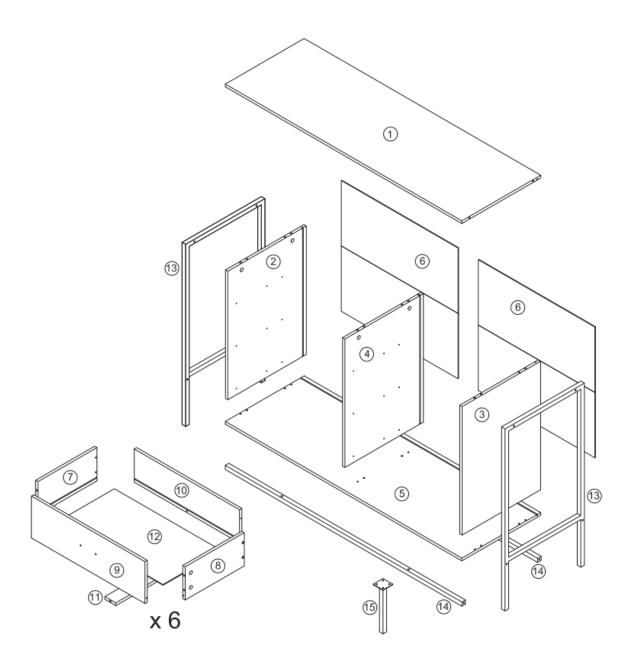


Product name

6 Drawer Chest

Ver. 2210 Page **1** of **9**

The Accessories

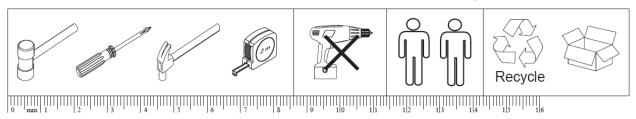


Ver. 2210 Page **2** of **9**

The Hardwares

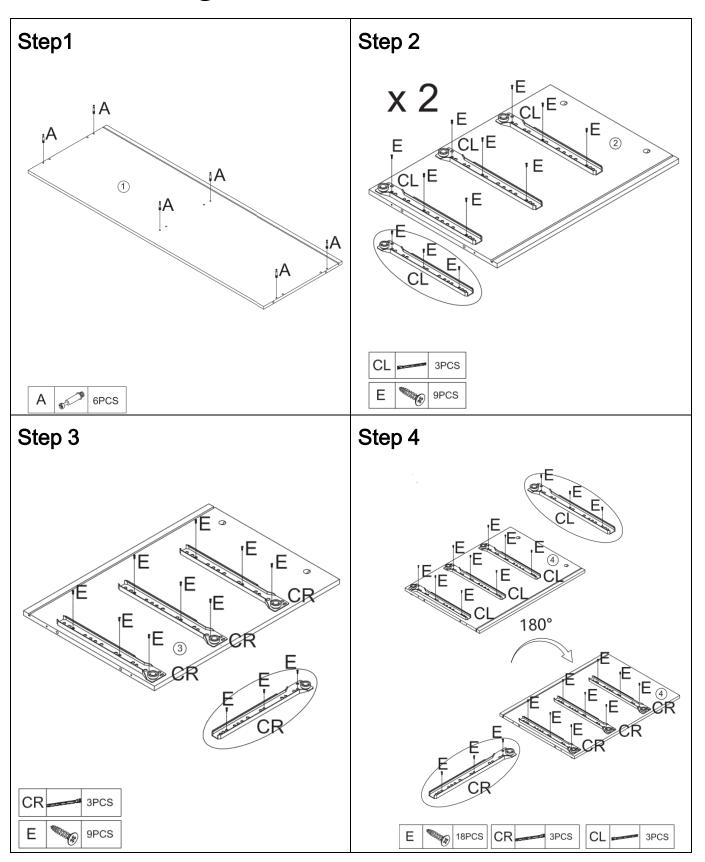
Code	Description		Qty	 K	Dippi	φ3x16mm	12
Α		φ6x35mm	36	L	0		8
В	X	φ15x10mm	36	М		φ4x12mm	4
С		φ6x30mm	12	N		φ6x35mm	4
D	AND THE PROPERTY OF THE PARTY O	φ4x30mm	36	0		φ4X28mm	4
E	MAD	φ3x12mm	72	 Р			2
F			6	 Q	To The state of th	φ6X30mm	2
G	Commun	φ4x16mm	12	CL	00 00 TOVT WY	350mm	6
н	COORDINA	φ5x50mm	4	 CR	0 025 M 45 M	350mm	6
- 1		M3	1	DL		350mm	6
J	Manag	φ4x40mm	2	DR	1 1 1	350mm	6

If you have any issues with your item please contact the retailer directly you Purchased it from who will be able to resolve any issues.

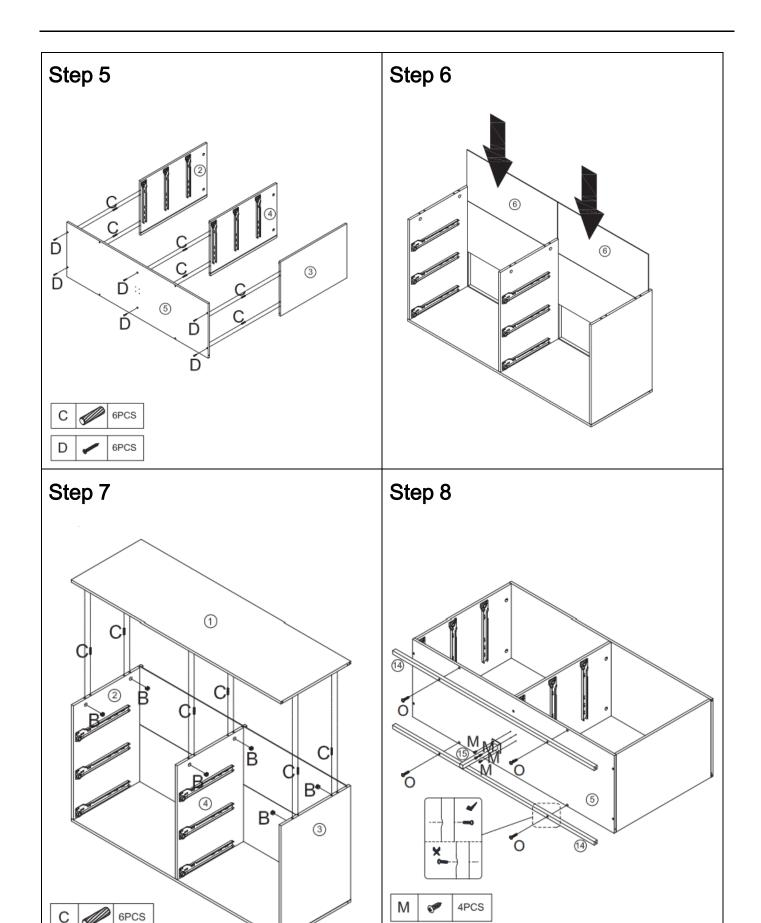


Ver. 2210 Page **3** of **9**

Assembling



Ver. 2210 Page **4** of **9**



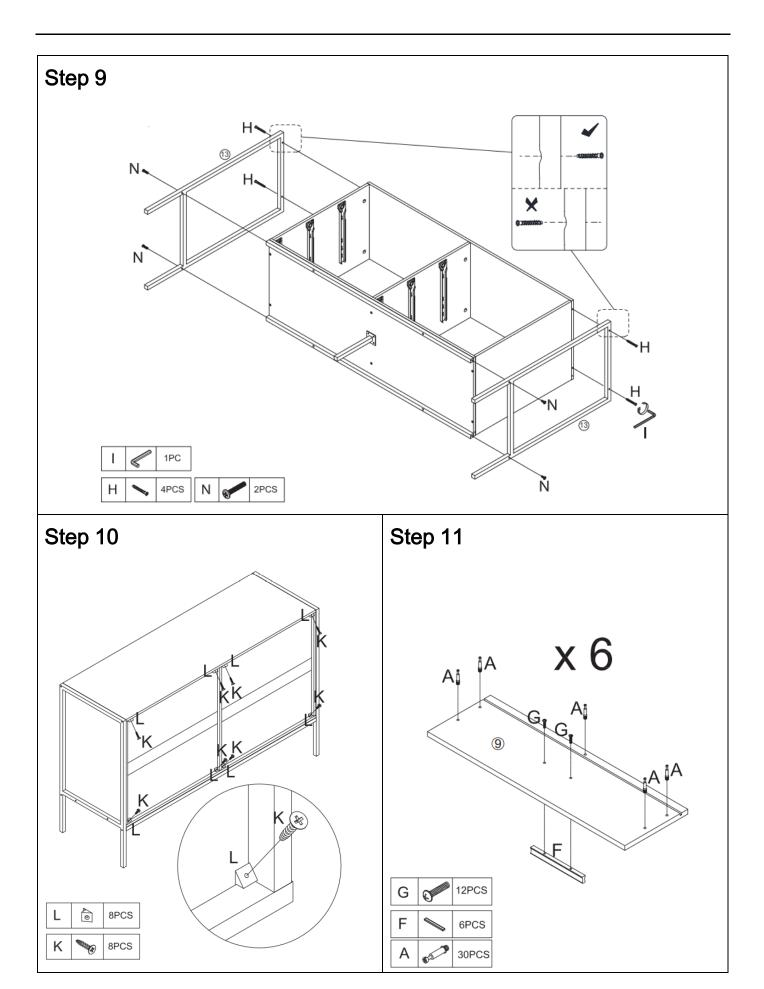
Ver. 2210 Page **5** of **9**

В

6PCS

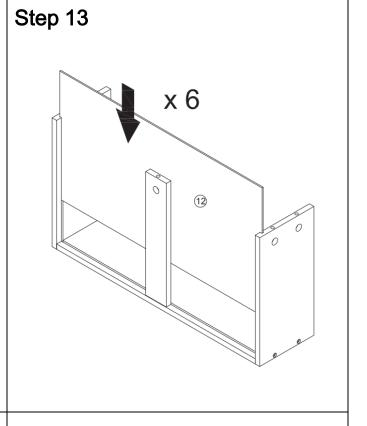
0

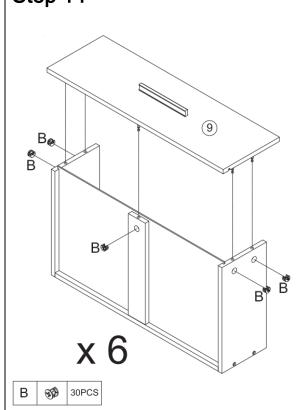
4PCS

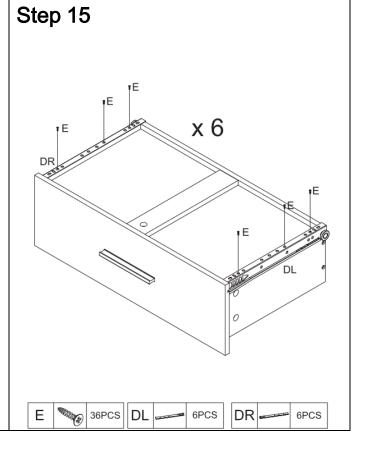


Ver. 2210 Page **6** of **9**

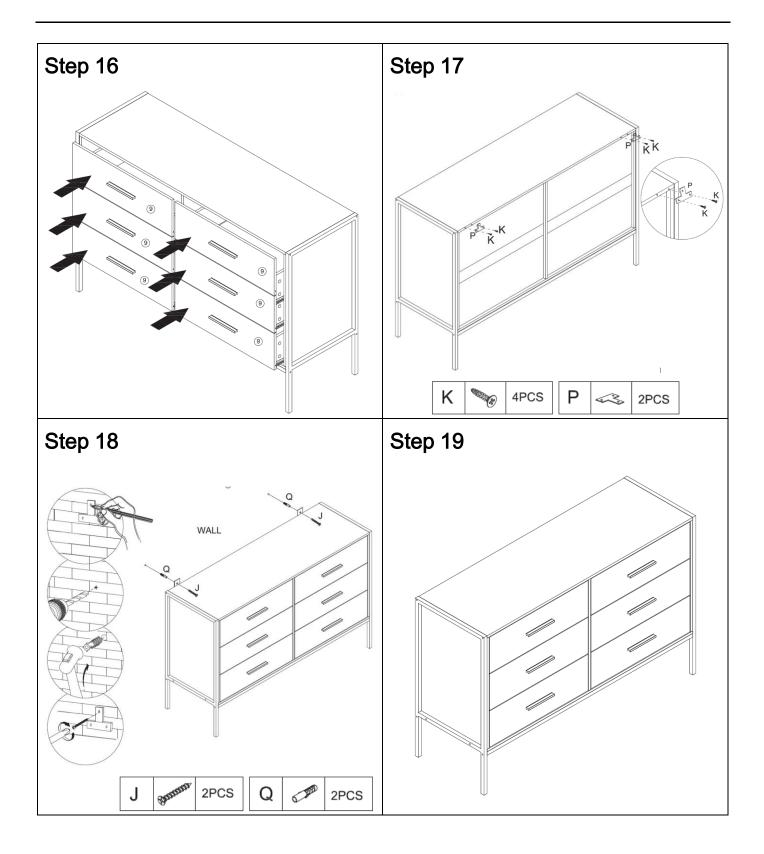
Step 12 D 30PCS Step 14







Ver. 2210 Page **7** of **9**



Ver. 2210 Page **8** of **9**

Proper Use





WARNING!

Important!

This piece of furniture must be fastened to the wall with the enclosed wall fitting.

Please note:

Some wall materials require different types fixing parts, only use fixing parts suitable for the chosen walls in your home (not included). If you are uncertain about what wall fitting is required for your home, please contact your local hardware store for assistance.

Please keep small parts out of reach of children.

Always use on a level, even surface.

It is recommended that two people handle and assemble the item.

DO NOT leave spilled liquid in the cabinet

DO NOT exceed weight limit

DO NOT make temporary repairs

DO NOT use outdoor

DO NOT use this item if any parts are missing, damaged or worn.

DO NOT use this item unless all fixings are secured.

DO NOT push the item as this will damage the base.

DO NOT place the item next to a radiator or direct sunlight—this item is susceptible to temperature change. It is recommended an even room temperature be maintained with no sudden fluctuations.

DO NOT place hot or cold items directly onto the surface of the item as marking will occur. For general cleaning use a duster or damp cloth (almost dry) not wet–do not use soap and water, detergents, aerosol sprays or any polish as use of these materials would invalidate any claims.

DO NOT place the item onto wet or damp flooring as staining may occur to the floor.

Ver. 2210